# BRITE & Long-term Ground-based Photometry of the Pre-SN II Red Supergiant - Betelgeuse

EWASS-2017 SS17 Science with BRITE June 26, 2017 10 AM Edward F. Guinan S.G. Engle, R. Wasatonic A. Pigulski & R. Minor Villanova Univ. "The BRITE Executive Science Team"

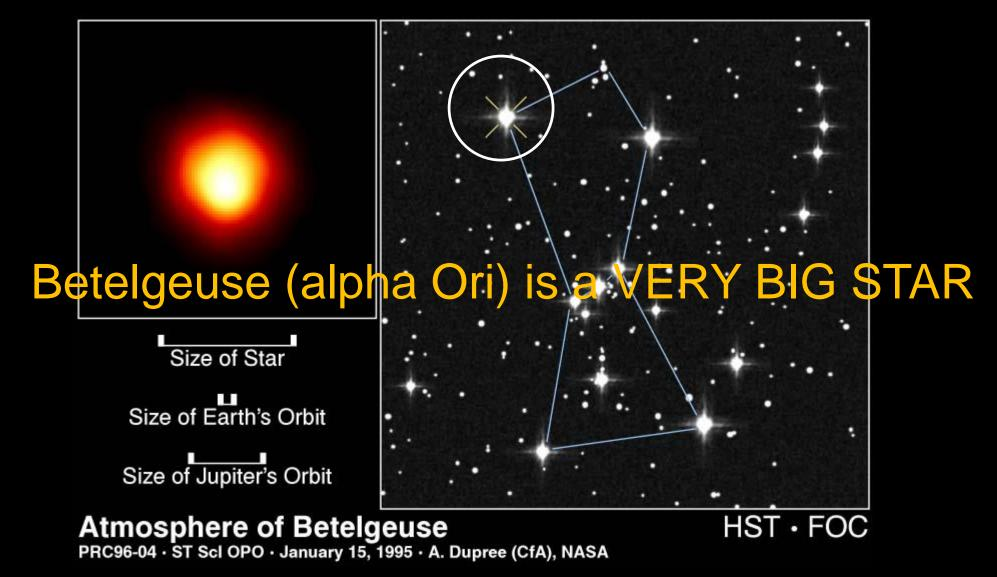
# Outline

- i. **Properties of Betelgeuse (alpha Ori)**
- ii. Long-term Photometry: 1930-2017
- iii. BRITE Photometry 2013/14 2016/17
- iv. Results of the Photometry Analysis
- v. Some Conclusions

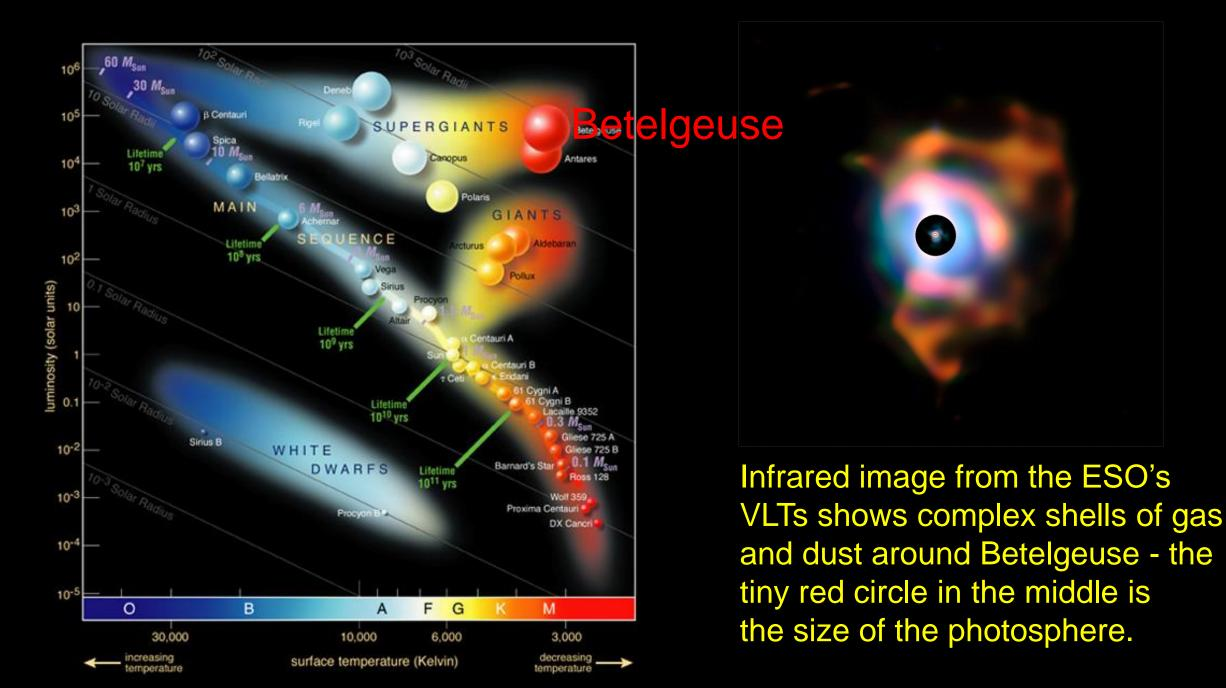
## α Ori (Betelgeuse) SN II Progenitor

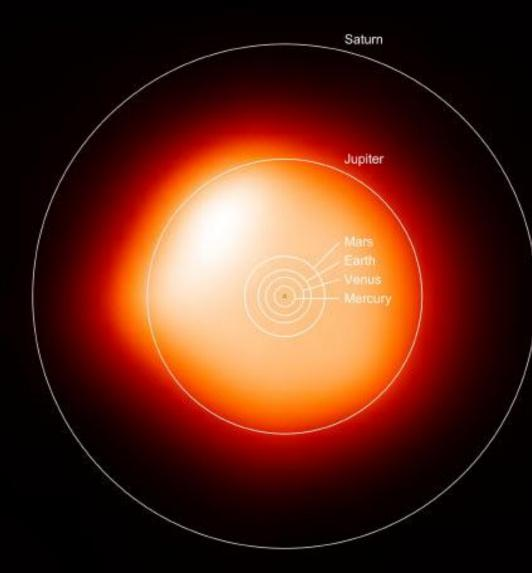


- •Semi-Regular Pulsator timescales of months to several years (W. Herschel discovered variability in1840)
- •Spec. Type: M1.0 2.0 lab
- •mv ~ +0.2 1.0 mag
- d = 222+/-41 pc = 724 Ly (Harper et al. 2017)
- •Mass = ~12 -18 M $\odot$  Mean Radius: ~1200 R $\odot$
- •Luminosity ~100,000 L⊙
- •Age = 8 +/-1.5 Myr
- Photometry at Villanova since 1982.
- BRITE: 2013-2017
- Use light variations to probe the interior of this supergiant, progenitor of SN II.



Hubble Faint Object Camera image of Betelgeuse. The Hubble picture reveals a huge ultraviolet atmosphere with a mysterious hot spot on star's surface. The enormous bright spot, twice the diameter of the Earth's orbit, is > 2,000 K hotter than the star's surface.

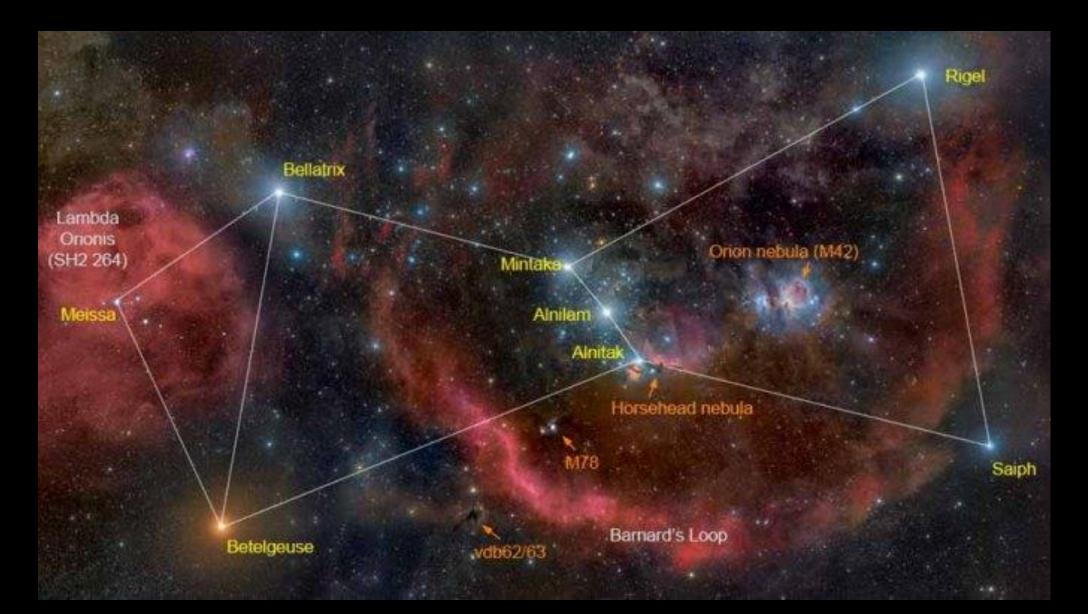





Recent millimeter Image of Betelgeuse from ALMA showing bright spots and asymmetries in its shape. Image is superposed on Sun and solar system.

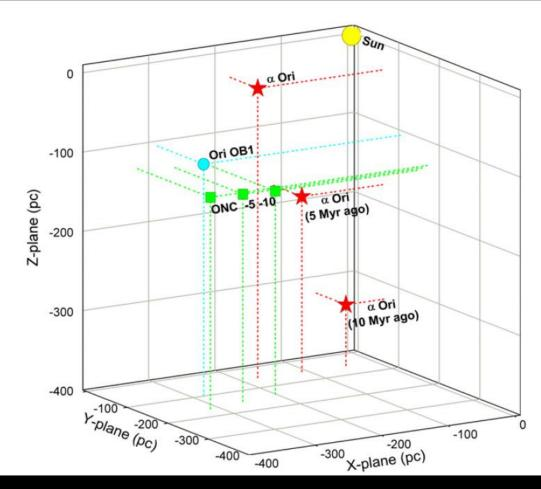
From O'Gorman et al. 2017.

## Orion Region in the Infrared



# Betelgeuse may be a runaway star from the Ori Nebula / OB1 region ~8 Myr ago





Harper, Brown, Guinan 2008 AJ. 135, 1430.

## NEAR IR Spectroscopy of Betelgeuse with SOFIA March 2014 (P.I. Graham Harper)



#### Examples of the Semi-regular Light Variations of Betelgeuse from our ongoing Photometry

3600

3800

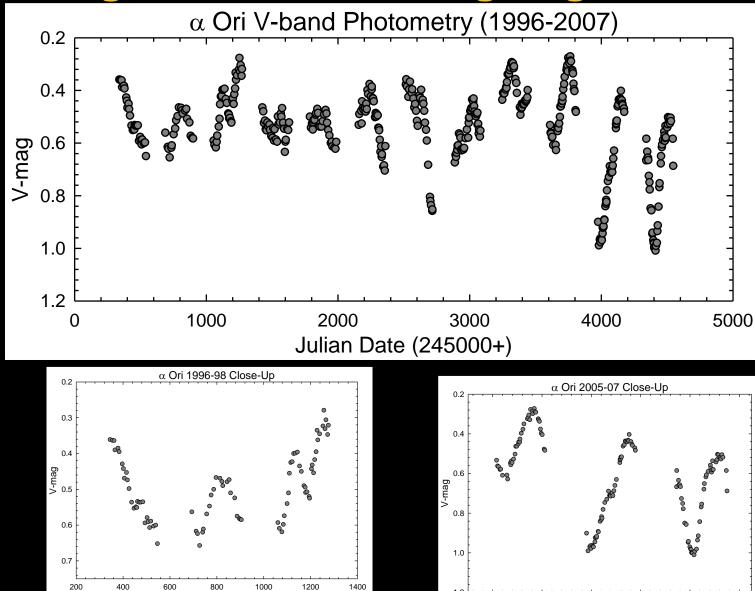
4000

Julian Date (2450000+)

4200

4400

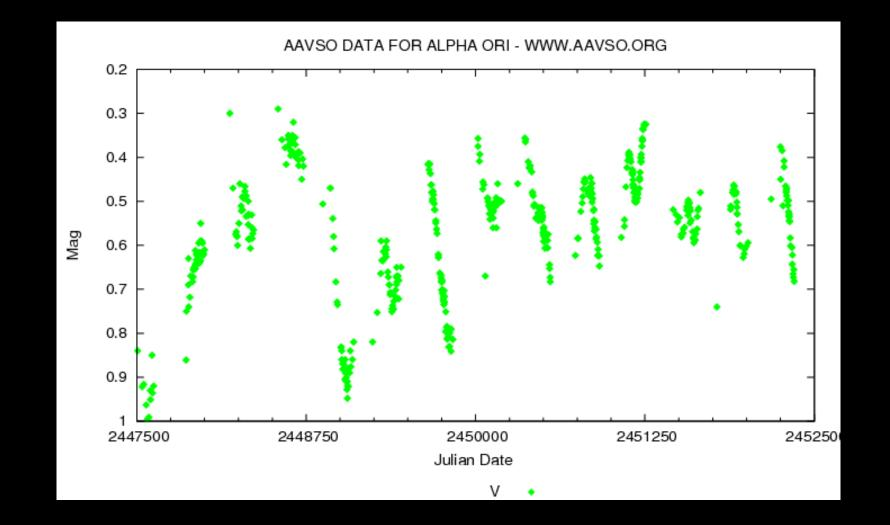
4600



Julian Date (2450000+)

Left: Long-term Vband photometry of alpha Ori


Bottom: Close-up of two observing seasons.




AAVSO V-band Observation of Betelgeuse (Alpha Orionis) from Dec 1988 to Aug 2002



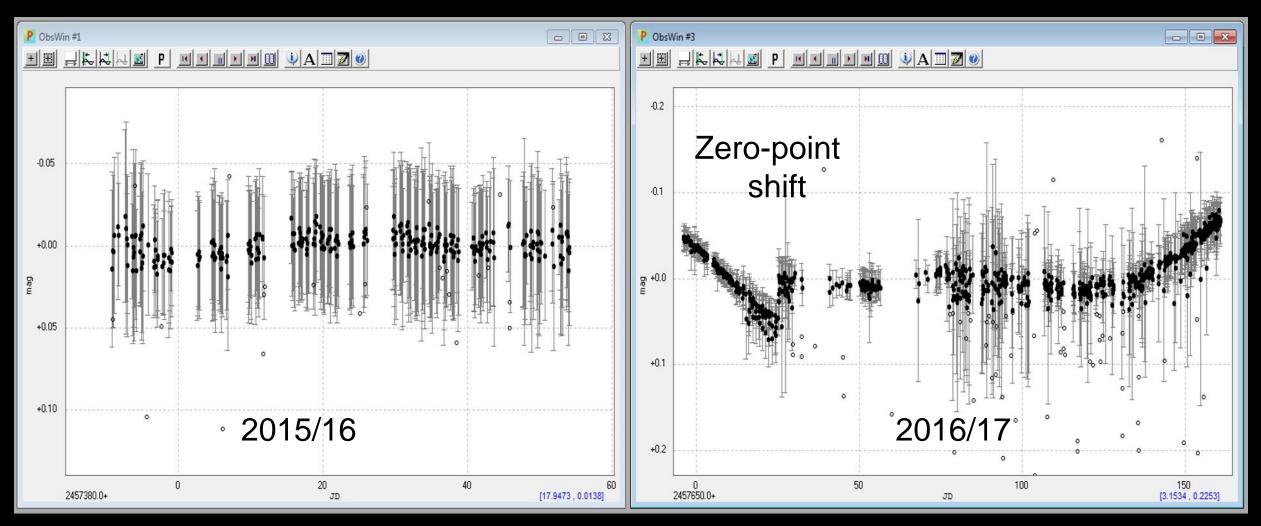
# BRITE Observations of Betelgeuse were made during the 2013/14 through 2016/17 Orion Observing Seasons



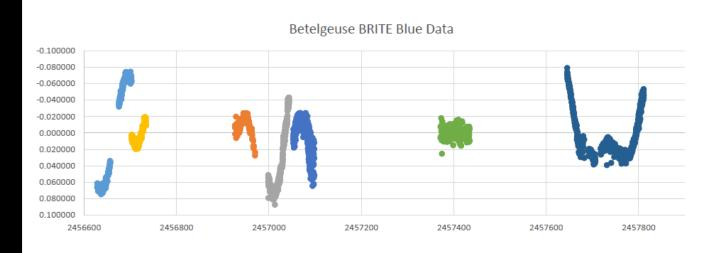


# Partially Processed BRITE Photometry of Betelgeuse

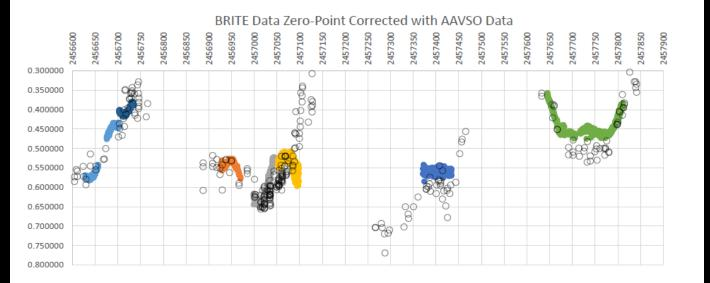
From Andrzej Pigulski --- "this is real difficult star for BRITE"



#### BRITE Photometry of Betelgeuse from 2013/14-2017

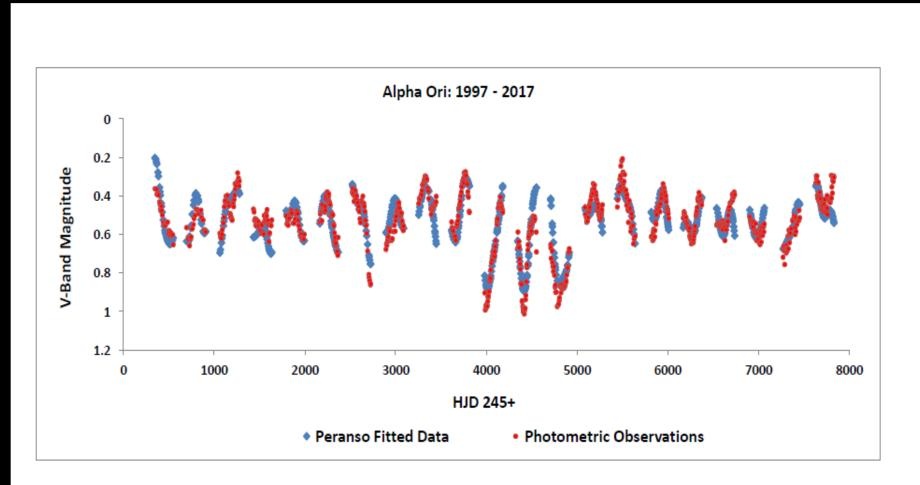


Processed BRITE data with standard Detrending and other corrections applied

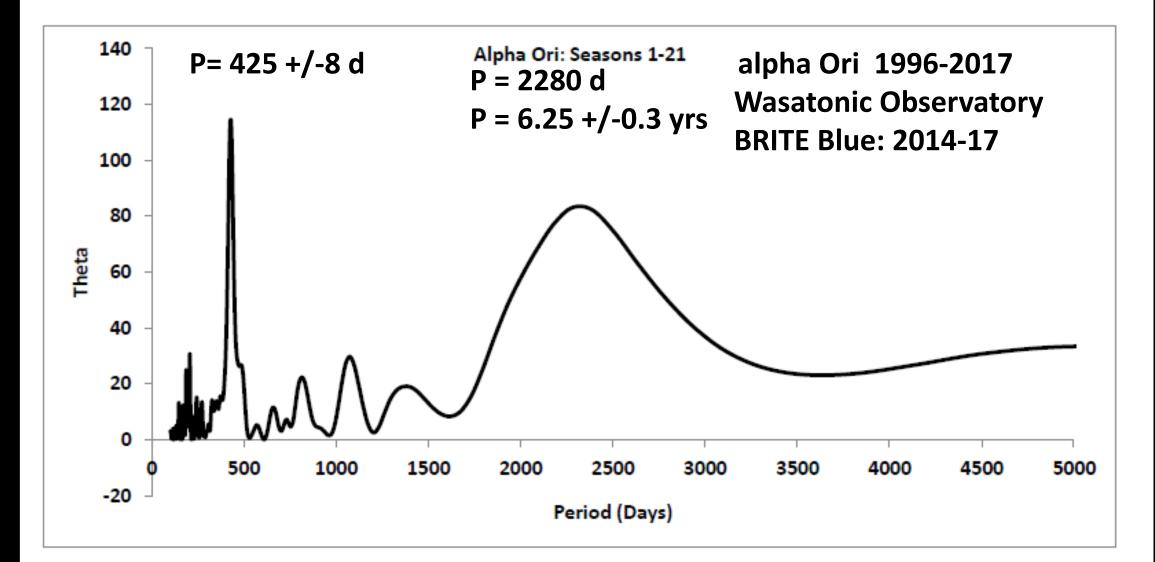


Same BRITE data: Normalized seasonally using AAVSO and our Vband photometry

#### **PERANSO POWER SPECTRUM FITS TO THE 1997 - 2017 OBSERVATIONS:** 12 prominent periods were used in making the fit. The dominant two periods were 425 day (theta =114) and 6.25 yr.(theta=79)



#### Period Analysis of Photometry from 1997-2017



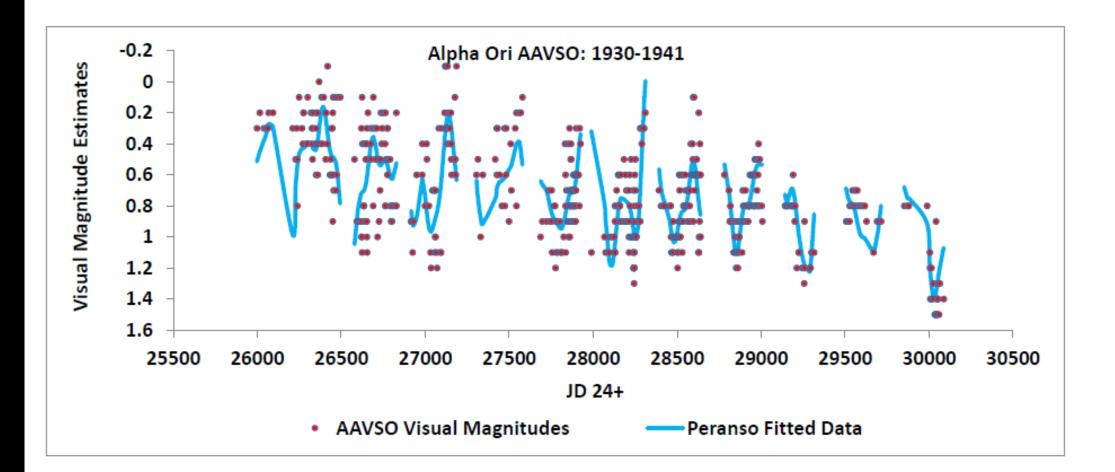
Most Prominent Periods returned from the Analysis of the 1997-2017 photometry

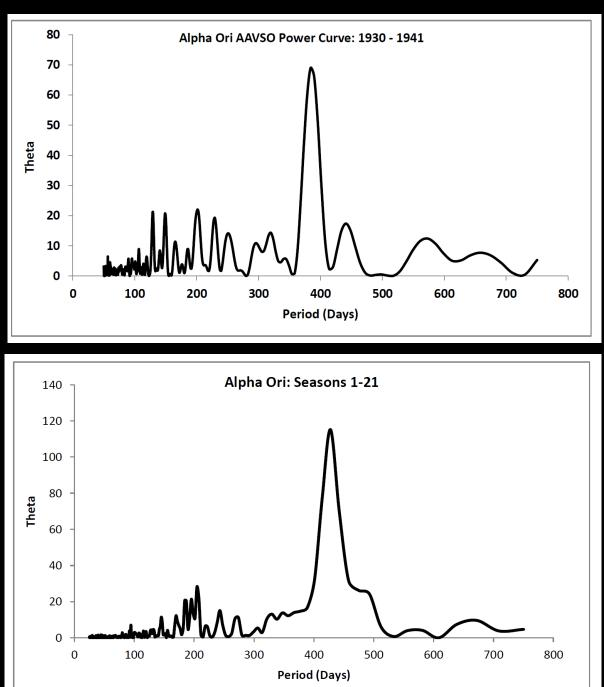
Periods (Days)	Power (Theta
427	114
2280 (6.25 yr)	79
395	64
271	63
472	61
349	44
185	41
155	40
658	39
328	38
244	22

**८ न**न

しし

### Analysis of the AAVVO 1930-41 visual Photometry The two highest power returned periods are: P' = 385 d and P'' = 5.78 yrs





## **Period Studies of Betelgeuse**

Analysis of the AAVSO visual photometry from the 1920s -1940s indicates a primary Period = 384 +/-12 days with a power of Theta =70. (see plot to the left)

Period analyses of the V-band photoelectric data (including the BRITE data) from 1996 - 2017, yield a primary period of P = 428+/-9 days

If this is a real period increase, then the star is increasing in radius (less dense / longer pulsation period) & evolving rapidly towards the upper right (red) of the HRD.

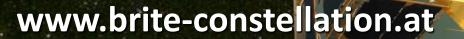
## SOME CONCLUSIONS

- BRITE returned blue photometry (+/-11 mmag); zero point corrections applied using ground-base photometry
  No flares or significant short-period variations seen in BRITE data
- Analysis of photometry from 1920s-2017 indicates the light III. variations are driven by a long-term P'=5.78 yr (1920-40s); P' = 6.25 yr (1996-2017) and a P= 385-d (1930s); 426-d (1997-2017); If the pulsation period increase is real, this implies that the star's density is decreasing and thus its radius may be increasing (~7% over one hundred years). With the larger distance and luminosity indicated by IV. Harper et al. (2017), it is estimated that Betelgeuse could V. become a SN II anytime within the next 200,000 yrs.

# In the future not too long from now on a cold Winter's night...







THANK YOU!